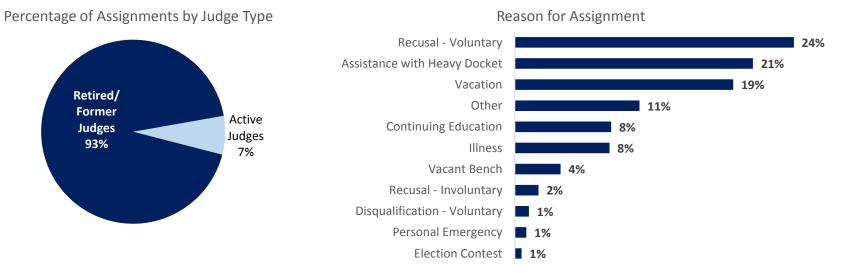
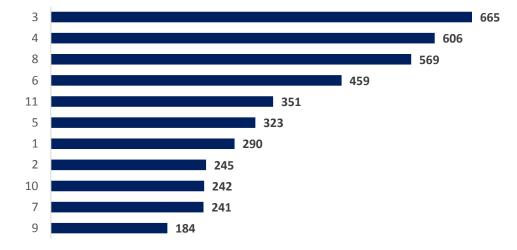
Administrative Judicial Region Presiding Judges Report

January to August 2018

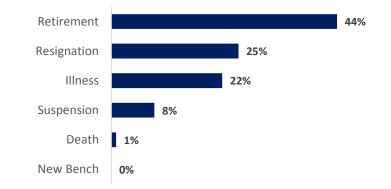
4,109 assignments were made.



Number of Assignments by Region

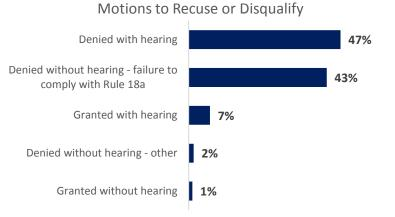


1,308 days were served to fill a vacant bench.

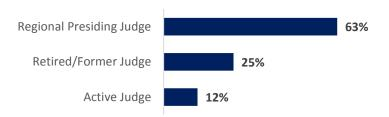


Percentage of Total Days Spent Serving on Vacant Bench Due to

255 motions to recuse or disqualify were disposed.



Motions to Recuse or Disqualify Heard by



Administrative Judicial Region Presiding Judges Report

January to August 2018

Statewide Totals

| Reasons for Assignments and Number of Judges Assigned | | | | | | |
|---|--|---|--------------------------------|--|--|--|
| Reason for Assignment by Presiding Judge within the Region | <u>Active Judges -</u> Number of Assignments | <u>Sr/Fmr/Ret Judges -</u> Number of Assignments | Total Number of Assignments | | | |
| Assistance with Heavy Docket | 41 | 802 | 843 | | | |
| Vacation | 9 | 764 | 773 | | | |
| Illness | 2 | 333 | 335 | | | |
| Recusal - Voluntary | 158 | 830 | 988 | | | |
| Recusal - Involuntary | 28 | 56 | 84 | | | |
| Disqualification - Voluntary | 7 | 43 | 50 | | | |
| Disqualification - Involuntary | 0 | 8 | 8 | | | |
| Continuing Education | 3 | 338 | 341 | | | |
| Personal Emergency | 3 | 38 | 41 | | | |
| Election Contest | 2 | 22 | 24 | | | |
| Attorney Contempt | 1 | 10 | 11 | | | |
| Suit to Remove Locally Elected Official | 0 | 8 | 8 | | | |
| Vacant Bench | 10 | 152 | 162 | | | |
| Other | 15 | 426 | 441 | | | |
| Totals | 279 | 3,830 | 4,109 | | | |
| Assignment to Another Region | 7 | 61 | 68 | | | |
| Assigned by the Chief Justice to the Region | 9 | 8 | 17 | | | |

| Number of Attorney Fee Voucher Appeals |
|--|
|--|

| Motions to Recuse/Disqualify | | | |
|--|----------------|--|--|
| Type of Judge Hearing Motion | No. of Motions | | |
| Regional Presiding Judge | 169 | | |
| Active Judge | 33 | | |
| Senior, Former, Retired Judge | 68 | | |
| | | | |
| Disposition | No. of Motions | | |
| Granted with hearing | 17 | | |
| Granted without hearing | 3 | | |
| Denied with hearing | 121 | | |
| Denied without hearing - failure to comply with Rule 18a | 110 | | |
| Denied without hearing - other | 4 | | |

| Vacant Benches | | | | |
|--------------------|--|--|--|--|
| Reason for Vacancy | Number of Days Judge Assigned to Sit | | | |
| Death | 12 | | | |
| Illness* | 283.5 | | | |
| New Bench | 0 | | | |
| Resignation | 325 | | | |
| Retirement | 577 | | | |
| Suspension | 110 | | | |

*More than 2 weeks absence

Page 1

23

| Administrative Judicial Region Presiding Judges Report | | | | | | | | |
|--|-----------------|------------|---------------|--|-----------------------------------|-----------------------------------|----------------------|--|
| | | Ja | anuary to Aug | ust 2018 | | | | |
| Statewide Totals | | | | | | | | |
| | Rule 12 Appeals | | | Appeals from Judicial Branch Certification Commission | | | | |
| | Ruling: | | | Ruling: | | | | |
| Appointments | | Granted in | Granted in | No | Violation Occurred, Penalty | Violation Occurred, Penalty | Violation Did Not | |
| for PIU Cases | Denied | Whole | Part | Jurisdiction | Upheld | Reduced | Occur | |
| 1 | 3 | 1 | 1 | 5 | 0 | 0 | 0 | |

Page 2