
ANNUAL FINANCIAL REPORT FISCAL YEAR ENDED AUGUST 31, 2015




OFFICE OF COURT ADMINISTRATION, TEXAS JUDICIAL COUNCIL
DAVID SLAYTON
ADMINISTRATIVE DIRECTOR



OFFICE OF COURT ADMINISTRATION TABLE OF CONTENTS

l.	LETTER OF TRANSMITTAL	1
II.	EXHIBIT I – COMBINED BALANCE SHEET/STATEMENT OF NET ASSETS	2
III.	EXHIBIT II – COMBINED STATEMENT OF REVENUES, EXPENDITURES & CHANGES IN FUND BALANCE	4
IV.	NOTES TO THE FINANCIAL STATEMENTS	7
V.	EXHIBIT A-1 BALANCE SHEET – All General and Consolidated Funds	19
VI.	EXHIBIT A-2 COMBINING STATEMENT OF REVENUES, EXPENDITURES, AND CHANGES IN FUND BALANCES – All General and Consolidated Funds	21
VII.	SCHEDULE 1A: Schedule of Expenditures of Federal Awards	23
VIII.	ADDENDUM	
	A. Organization and General Comments B. Organization Charts	25
	B. Organization Charts	33





OFFICE OF COURT ADMINISTRATION

DAVID SLAYTON Administrative Director

November 20, 2015

Honorable Greg Abbott, Governor Honorable Glen Hegar, Texas Comptroller Ursula Parks, Director, Legislative Budget Board John Keel, CPA, State Auditor

Ladies and Gentlemen:

We are pleased to submit the Annual Financial Report of the Office of Court Administration for the year ended August 31, 2015, in compliance with Texas Government Code Annotated §2101.011 and in accordance with the requirements established by the Texas Comptroller of Public Accounts.

Due to the statewide requirements embedded in Governmental Accounting Standards Board (GASB) Statement No. 34, the Comptroller of Public Accounts does not require the accompanying annual financial report to comply with all the requirements in this statement. The financial report will be considered for audit by the state auditor as part of the audit of the State of Texas *Comprehensive Annual Financial Report* (CAFR); therefore, an opinion has not been expressed on the financial statements and related information contained in this report.

If you have any questions, please contact Glenna R. Bowman, Interim Chief Financial Officer at (512) 463-1627. Carol Harper may be contacted at (512) 463-1647 for questions related to the Schedule of Expenditures of Federal Awards.

Sincerely,

David Slayton Administrative Director

Office of Court Administration, Texas Judicial Council (212)

EXHIBIT I - COMBINED BALANCE SHEET/STATEMENT OF NET ASSETS: Governmental Funds

August 31, 2015

		GOVT FUND TYPES			
	-	FOND IT	GOVT	CAPITAL	LONG-TERM
			FUNDS	ASSETS	LIABILITIES
	_	GENERAL FUNDS	TOTAL	ADJUSTMENTS	ADJUSTMENTS
ASSETS					
Current Assets:					
Cash and Cash Equivalents					
Cash on Hand	\$	\$	\$	\$	
Cash in Bank (Note 3)		9,000.00	9,000.00		
Cash in State Treasury		13,663,331.80	13,663,331.80		
Legislative Appropriations Accounts Receivables		1,511,304.13 96,123.94	1,511,304.13 96,123.94		
Due From Other Agencies (Note 12)		1,145,015.86	1,145,015.86		
Consumable Inventories		13,628.74	13,628.74		
Prepaid Items		198,238.00	198,238.00		
Total Current Assets		16,636,642.47	16,636,642.47	0	0
Non-Current Assets:					
Capital Assets (Note 2):					
Non-Depreciable or Non-Amortizable				007 470 00	
Depreciable or Amortizable, Net	_			887,476.32	
Total Non-Current Assets TOTAL ASSETS	\$	16,636,642.47 \$	16,636,642.47 \$	887,476.32 887,476.32 \$	
TOTAL ASSETS	Ψ=	10,030,042.47 φ	10,030,042.47	σοτ,4το.32 φ	
LIABILITIES AND FUND BALANCES					
Current Liabilities:					
Payables from					
Accounts Payable	\$	12,265,032.27 \$	12,265,032.27 \$	\$	
Payroll Payable		1,856,124.97	1,856,124.97		
Due to Other Agencies		86,303.87	86,303.87		707.050.04
Employees' Compensable Leave (Note 5) Total Current Liabilities	-	14,207,461.11	14,207,461.11		797,653.84 797,653.84
Total Caron Elabinios	-	14,207,401.11	14,207,401.11		707,000.04
Non-Current Liabilities					
Employees' Compensable Leave (Note 5)	_				1,123,868.74
Total Non-Current Liabilities	_			0	1,123,868.74
TOTAL LIABILITIES	_	14,207,461.11	14,207,461.11	0	1,921,522.58
FUND FINANCIAL STATEMENT-FUND FUND BALANCES (DEFICITS): Reserved for:					
Nonspendable		211,866.74	211,866.74		
Unassigned		582,958.78	582,958.78		
Committed		1,634,355.84	1,634,355.84		
TOTAL FUND DALANCES	_	2 420 404 20	2 420 404 26		
TOTAL FUND BALANCES TOTAL LIABILITIES AND FUND BALANCES	\$	2,429,181.36 16,636,642.47 \$	2,429,181.36 16,636,642.47	0	0
TOTAL LIABILITIES AND TOND BALANCES	Ψ=	το,οοο,ο ττ	10,000,042.47		
GOVERNMENT-WIDE STATEMENT-NET ASS Net Assets:	ETS	3			
Invested in Capital Assets					
Net of Related Debt				887,476.32	
Restricted for:					
Other					
Unrestricted					(1,921,522.58)
Total Net Assets			\$	887,476.32 \$	(1,921,522.58)

The accompanying notes to the financial statements are an integral part of this financial statement.

	OTHER	STATEMENT OF
	ADJUSTMENTS	NET ASSETS
\$	\$	
		9,000.00
		13,663,331.80 1,511,304.13
		96,123.94
		1,145,015.86
		13,628.74
		198,238.00
	0	16,636,642.47
		997 <i>476</i> 22
	0	887,476.32 887,476.32
\$	0 9	
ተ		12 205 022 27
\$	9	12,265,032.27 1,856,124.97
		86,303.87
		797,653.84
	0	15,005,114.95
		1,123,868.74
	0	1,123,868.74
	0	16,128,983.69
		211,866.74
		582,958.78 1,634,355.84
		1,004,000.04
	0	2,429,181.36
		207 472 22
		887,476.32
\$	o	(1,921,522.58)
Φ	0	1,395,135.10

Office of Court Administration, Texas Judicial Council (212)


EXHIBIT II - COMBINED STATEMENT OF REVENUES, EXPENDITURES, & CHANGES IN FUND BALANCE/STATEMENT OF ACTIVITIES - GOVERNMENTAL FUNDS

All Governmental Fund Types
For the fiscal year ended August 31, 2015

For the fiscal year ended August 31, 2015				
			GOVERNMENTAL	CAPITAL
		GENERAL	FUNDS	ASSET
		FUNDS	TOTAL	ADJUSTMENTS
REVENUES:				
Legislative Appropriations:				
Original Appropriations Revenue	\$	11,942,085.00 \$	11,942,085.00 \$	5
Add'l Appropriations Revenue		2,740,902.44	2,740,902.44	
Federal Revenue - No Match - Other (see Schedule 1A)		92,530.65	92,530.65	
Federal Pass-Thru Revenues (see Schedule 1A)		6,224,513.95	6,224,513.95	
Licenses, Fees and Permits		41,075,048.46	41,075,048.46	
Sales of Goods and Services		7,000.00	7,000.00	
Other Revenues	_	189,781.95	189,781.95	
Total Revenues	_	62,271,862.45	62,271,862.45	0.00
EVDENDITUDEO.				
EXPENDITURES:		45 500 054 40	45 500 054 40	
Salaries and Wages		15,593,054.40	15,593,054.40	
Payroll Related Costs		4,014,439.04	4,014,439.04	
Professional Fees and Services		25,148.51	25,148.51	
Travel		584,337.50	584,337.50	
Materials and Supplies		366,798.20	366,798.20	
Communication and Utilities		280,600.85	280,600.85	
Repairs and Maintenance		845,122.90	845,122.90	
Rentals and Leases		39,843.92	39,843.92	
Printing and Reproduction		27,010.66	27,010.66	
Intergovernmental Payments		28,093,655.17	28,093,655.17	
Other Operating Expenditures		16,869,267.16	16,869,267.16	
Capital Outlay		30,288.22	30,288.22	(30,288.22)
Depreciation Expense and Amortization		0.00	0.00	781,553.22
Total Expenditures/Expenses		66,769,566.53	66,769,566.53	751,265.00
Excess (deficiency) of revenues over expenditures		(4,497,704.08)	(4,497,704.08)	(751,265.00)
Excess (deficiency) of revenues over experiality es		(4,437,704.00)	(4,431,104.00)	(731,203.00)
OTHER FINANCING SOURCES (USES):				
Transfers In		7,413,182.74	7,413,182.74	
Transfers Out		(1,288,076.44)	(1,288,076.44)	
Total Other Financing Sources (Uses)	_	6,125,106.30	6,125,106.30	0.00
	_	5,125,100.00		
Excess (deficit) of revenue & other financing sources				
over expenditures & other financing uses		1,627,402.22	1,627,402.22	
FUND FINANCIAL STATEMENT-FUND BALANCES				
Fund Balances - Beginning		805,518.47	805,518.47	
Restatements		0.00	0.00	
Fund Balances, September 1, 2014, as Restated		805,518.47	805,518.47	
Appropriations Lapsed		(3,739.33)	(3,739.33)	
FUND BALANCES - August 31, 2015	\$	2,429,181.36	2,429,181.36	
Government-wide Statement-Net Assets				
Change in Net Assets			2,429,181.36	(751,265.00)
Not Appate Designing				4 000 744 00
Net Assets-Beginning				1,638,741.32
Restatements (Note 14)			ď	1 620 744 22
Net Assets, September 1, 2014, as Restated and Adjusted			3	1,638,741.32
Net Assets - August 31, 2015		\$	2,429,181.36	887,476.32
-		•		

The accompanying notes to the financial statements are an integral part of this financial statement.

_	LONG-TERM LIABILITIES ADJUSTMENTS	OTHER ADJUSTMENTS	STATEMENT OF ACTIVITIES
\$	\$	\$	11,942,085.00 2,740,902.44 92,530.65 6,224,513.95 41,075,048.46 7,000.00 189,781.95
_	0.00	0.00	62,271,862.45
	75,058.02		15,668,112.42 4,014,439.04 25,148.51 584,337.50 366,798.20 280,600.85 845,122.90 39,843.92 27,010.66 28,093,655.17 16,869,267.16 0.00 781,553.22
_	75,058.02	0.00	67,595,889.55
_	(75,058.02)	0.00	(5,324,027.10)
			7,413,182.74
_	0.00	0.00	6,125,106.30
			1,627,402.22
_			805,518.47 0.00 805,518.47 (3,739.33) 2,429,181.36
_	(75,058.02)		1,602,858.34
	(1,846,464.56)		(207,723.24)
\$	(1,846,464.56)	0.00	(207,723.24)
\$_	(1,921,522.58) \$	0.00 \$	1,395,135.10



Notes to the Financial Statements

NOTE 1: Summary of Significant Accounting Policies

Entity

The Office of Court Administration (OCA) is an agency of the State of Texas and its financial records comply with state statutes and regulations. This includes compliance with the Texas Comptroller of Public Accounts' Reporting Requirements for State Agencies.

The Office of Court Administration of the Texas Judicial System was created by the Sixty-fifth Legislature, which authorized the Office to operate in conjunction with the existing Texas Judicial Council. This legislation established a multi-purpose agency to operate under the supervision of the Texas Supreme Court. The Office of Court Administration and the Texas Judicial Council, a blended component unit, and their respective duties are discussed in detail in the Addendum to this report.

The Office of Court Administration has identified no discrete component units, which require disclosure.

Due to the statewide requirements embedded in Governmental Accounting Standards Board Statement No. 34, Basic Financial Statements – and Management's Discussion and Analysis – for State and Local Governments, the Comptroller of Public Accounts does not require the accompanying annual financial report comply with all the requirements in this statement. The financial report will be considered for audit by the State Auditor as part of the audit of the State of Texas Comprehensive Annual Financial Report, therefore, an opinion has not been expressed on the financial statements and related information contained in this report.

Fund Structure

The accompanying financial statements are presented on the basis of funds and account groups, each of which is considered a separate accounting entity.

Governmental Fund Types & Government-wide Adjustment Fund Types

General Revenue Funds

The General Revenue Fund (0001) is the principal operating fund used to account for most of the state's general activities. It accounts for all financial resources except those accounted for in the other funds.

The Fair Defense Fund (5073) is used by the Texas Indigent Defense Commission to develop policies and standards under which attorneys may qualify for appointment to represent indigent defendants and a plan establishing statewide requirements for counties relating to reporting indigent defense information.

The Statewide Electronic Filing System Fund (5157) is appropriated to the OCA to support a statewide electronic filing technology project for the courts in Texas.

Capital Asset Adjustment Fund Type

Capital Asset Adjustment Fund (Fund 0998) will be used to convert governmental fund types' capital assets from modified accrual to full accrual.

Long-Term Liabilities Adjustment Fund Type

Long-Term Liabilities Adjustment Fund (Fund 0997) will be used to convert governmental fund types' debt from modified accrual to full accrual.

Fiduciary Fund Types

Agency Funds

Agency funds are used to account for assets held as an agent for individuals, other government entities, and/or other funds. These funds are custodial in nature and do not involve measurement of results of operations.

Component Units

The Office of Court Administration (OCA) operates in conjunction with the Texas Judicial Council as a blended component Unit. Additional information regarding the relationship between OCA and the Council can be found in Note 19.

Basis of Accounting

The basis of accounting determines when revenues and expenditures or expenses are recognized in the accounts reported in the financial statements. The accounting and financial reporting treatment applied to a fund is determined by its measurement focus.

Governmental fund types that build the fund financial statements are accounted for using the modified accrual method basis of accounting. Under the modified accrual method, revenues are recognized in the period in which they become both measurable and available to finance operations of the fiscal year or liquidate liabilities existing at fiscal year-end.

The State of Texas considers receivables collected within sixty days after year-end to be available and recognizes them as revenues of the current year for Fund Financial Statements prepared on the modified basis of accrual. Expenditures and other uses of financial resources are recognized when the related liability is incurred.

Governmental adjustment fund types that will build the government-wide financial statements are accounted for using the full accrual method of accounting. Activities included in these fund types are: capital assets, accumulated depreciation, unpaid employee compensable leave, the un-matured debt service (principal and interest) on general long-term liabilities, long-term capital leases, long-term claims and judgments, and full accrual revenues and expenses.

Budgets and Budgetary Accounting

The budget is prepared biennially and represents appropriations authorized by the legislature and approved by the governor (the General Appropriations Act).

Unencumbered appropriations are generally subject to lapse 60 days after the end of the fiscal year for which they were appropriated.

Assets, Liabilities, and Fund Balances/Net Assets

ASSETS

Cash and Cash Equivalents

Cash and cash equivalents include highly liquid assets.

Inventories and Prepaid Items

Inventories include consumable supplies and postage on hand at year-end. Inventories are valued at cost, generally using the last-in, first-out method. The consumption method of

Notes to the 2015 Annual Financial Report

accounting is used to account for inventories and prepaid items that appear in governmental fund types. The cost of these items is expensed when the items are used or consumed.

Current Receivables - Other

Other receivables include year-end revenue accruals. This account can appear in governmental and proprietary fund types.

Capital Assets

Assets with an initial, individual cost of more than \$5,000 and an estimated useful life in excess of one year should be capitalized. These assets are capitalized at cost or, if not purchased, at appraised fair value as of the date of acquisition. Purchases of assets by governmental funds are reported as expenditures. Depreciation is reported on all "exhaustible" assets. Assets are depreciated over the estimated useful life of the asset using the straight-line method.

LIABILITIES

Accounts Payable

Accounts Payable represents the liability for the value of assets or services received at the balance sheet date for which payment is pending.

Employees' Compensable Leave

Employees' Compensable Leave Balances represent the liability that becomes "due" upon the occurrence of relevant events such as resignations, retirements, and uses of leave balances by covered employees. Liabilities are reported separately as either current or noncurrent in the statement of net assets.

FUND BALANCE/NET POSITION

The difference between fund assets and liabilities is 'Net Assets' on the government-wide, proprietary and fiduciary fund statements, and the 'Fund Balance' is the difference between fund assets and liabilities on the governmental fund statements.

Fund Balance Components

Fund balances for governmental funds are classified as non-spendable, restricted, committed, assigned or unassigned in the fund financial statements.

Non-spendable fund balance includes amounts not available to be spent because they are either not in a spendable form (inventories) or they are legally or contractually required to be maintained intact.

Restricted fund balance includes those resources that have constraints placed on their use through external parties or by law through constitutional provisions.

Committed fund balance can be used only for specific purposes pursuant to constraints imposed by a formal action of the Texas Legislature, the State's highest level of decision making authority.

Assigned fund balance includes amounts constrained by the state's intent to be used for specific purposes, but are neither restricted nor committed. Intent is expressed by either the Texas Legislature or by a body (for example, a budget or finance committee) or official to which the governing body has delegated the authority to assign amounts to be used for specific purposes.

Unassigned fund balance is the residual classification for the general fund. This classification represents fund balance that was not assigned to other funds and was not restricted, committed or assigned to specific purposes within the general fund.

Invested in Capital Assets, Net of Related Debt

Invested in Capital Assets, Net of Related Debt, consists of capital assets, net of accumulated depreciation and reduced by outstanding balances for bond, notes and other debt that are attributed to the acquisition, construction or improvement of those assets.

Restricted Net Assets

Restricted net assets result when constraints placed on net asset use are either externally imposed by creditors, grantors, contributors and the like or imposed by law through constitutional provisions or enabling legislation.

Unrestricted Net Assets

Unrestricted Net Assets consist of net assets that do not meet the definition of the two preceding categories. Unrestricted Net Assets often have constraints on resources that are imposed by management but can be removed or modified.

INTERFUND TRANSACTIONS AND BALANCES

The agency has the following types of transactions among funds:

- (1) Transfers: Legally required transfers that are reported when incurred as 'Transfers In' by the recipient fund and as 'Transfers Out' by the disbursing fund.
- (2) Reimbursements: Reimbursements of expenditures made by one fund for another that are recorded as expenditures in the reimbursing fund and as a reduction of expenditures in the reimbursed fund. Reimbursements are not displayed in the financial statements.
- (3) Interfund receivables and payables: Interfund loans are reported as interfund receivables and payables. If repayment is due during the current year or soon thereafter it is classified as "Current", repayment of two (or more) years is classified as "Non-current".

The composition of the agency's interfund activities and transactions are presented in Note 12.

NOTE 2: Capital Assets

A summary of changes in Capital Assets for the year ended August 31, 2015, is presented below:

	PRIMARY GOVERNMENT							
	Balance		Reclassifications	Reclassifications	Reclassifications			Balance
	09/01/14	Adjustments	Completed CIP	Inc-Int'agy Trans	Dec-Int'agy Trans	Additions	Deletions	08/31/15
GOVERNMENTAL ACTIVITIES								
Non-depreciable or Non-amortizable Assets								
Other Intangible Capital Assets	-	-	-	-	-	-	-	-
Total Non-depreciable or Non-amortizable Assets	-	-	-	-	-	-	-	-
Depreciable Assets								
Furniture and Equipment	1,866,055.57			-	-	30,288.22	(39,913.02)	1,856,430.77
Other Capital Assets	-					-	-	-
Total Depreciable Assets	1,866,055.57	-	-	-	-	30,288.22	(39,913.02)	1,856,430.77
Less Accumulated Depreciation for:								
Furniture and Equipment	(1,430,168.68)	-	-	-	-	(180,126.30)	39,913.02	(1,570,381.96
Other Capital Assets	-	-	-	-	-	-	-	-
Total Accumulated Depreciation	(1,430,168.68)		-	-	-	(180,126.30)	39,913.02	(1,570,381.96
Depreciable Assets, Net	435,886.89	-	-	-	-	(149,838.08)	-	286,048.81
Amortizable Assets - Intangible								
Computer Software	3,551,370.37	-	-	-	-	-		3,551,370.37
Other Capital Intangible Assets	-	-	-	-	-	-	-	-
Total Amortizable Assets - Intangible	3,551,370.37	-	-	-	-	-	-	3,551,370.37
Less Accumulated Amortization for:								
Computer Software	(2,348,515.94)		-	-	-	(601,426.92)		(2,949,942.86
Other Intangible Capital Assets	-	-	-	-	-	-	-	-
Total Accumulated Amortization	(2,348,515.94)	-	-	-	-	(601,426.92)	-	(2,949,942.86
Amortizable Assets - Intangible, Net	1,202,854.43	-	-	-	-	(601,426.92)	-	601,427.51
Governmental Activities Capital Assets, Net	1,638,741.32	-		-	-	(751,265.00)	-	887,476.32

NOTE 3: Deposits, Investments, & Repurchase Agreements

The Office of Court Administration is not authorized by statute to make any type of investments. Therefore, there were no violations of legal provisions during the period.

Deposits of Cash in Bank

As of August 31, 2015, the carrying amount of deposits was \$ 9,000.00 for Cash in Bank as presented below.

Governmental and Business-Type Activities CASH IN BANK – CARRYING VALUE				
Less: Certificates of Deposit included in carrying value and reported as Cash Equivalent	0.00			
Less: Un-invested Securities Lending Cash Collateral included in carrying amount and reported as Securities Lending Collateral	0.00			
Less: Securities Lending CD Collateral included in carrying value and reported as Securities Lending Collateral	0.00			
Cash in Bank per AFR	\$9,000.00			
Governmental Funds Current Assets Cash in Bank	\$9,000.00			
Governmental Funds Non-Current Assets Restricted Cash in Bank	0.00			
Governmental Funds Non-Current Assets Restricted Cash in Bank	0.00			
Proprietary Funds Current Assets Cash in Bank	0.00			
Proprietary Funds Current Assets Restricted Cash in Bank	0.00			
Proprietary Funds Non-Current Restricted Cash in Bank	0.00			

Cash in Bank per AFR	\$9,000.00
Fiduciary Funds	
Cash in Bank not applicable to the Office of Court Administration	N/A
Discrete Component Unit	
Cash in Bank not applicable to the Office of Court Administration	N/A

The agency's cash in bank balance is not subject to custodial credit risk or foreign currency.

Investments, Reverse Repurchase Agreements, Securities Lending, and Derivatives

Investments, reverse repurchase agreements, securities lending, and derivatives are not applicable to the Office of Court Administration.

NOTE 4: Short-Term Debt

Not applicable to this agency.

NOTE 5: Summary of Long Term Liabilities

Changes in Long-Term Liabilities

During the year ended August 31, 2015, the following changes occurred in liabilities.

Governmental Activities	Balance 09-01-14	Additions	Reductions	Balance 08-31-15	Amounts Due Within One Year	Amounts Due Thereafter
Employee's						
Compensable						
Leave	\$1,846,464.56	\$1,297,281.75	\$1,222,223.73	\$1,921,522.58	\$797,653.84	\$1,123,868.74
Total						
Governmental						
Activities	\$1,846,464.56	\$1,297,281.75	\$1,222,223.73	\$1,921,522.58	\$797,653.84	\$1,123,868.74

Employees' Compensable Leave

A state employee is entitled to be paid for all unused vacation time accrued, in the event of the employee's resignation, dismissal, or separation from State employment, provided the employee has had continuous employment with the State for six months. Expenditures for accumulated annual leave balances are recognized in the period paid or taken in governmental fund types. For these fund types, the liability for unpaid benefits is recorded in the Statement of Net Assets. An expense and liability for proprietary fund types are recorded in the proprietary funds as the benefits accrue to employees. No liability is recorded for non-vesting accumulating rights to receive sick pay benefits.

NOTE 6: Bonded Indebtedness

Not applicable to this agency.

NOTE 7: Derivative Instruments

Not applicable to this agency.

NOTE 8: Leases

Not applicable to this agency.

NOTE 9: Pension Plans (administering agencies only)

Not applicable to this agency.

NOTE 10: Deferred Compensation (administering agencies only)

Not applicable to this agency.

NOTE 11: Post Employment Health Care and Life Insurance Benefits (UT, A&M, TRS, and ERS only)

Not applicable to this agency.

NOTE 12: Interfund Activity and Transactions

As explained in Note 1 on Interfund Transactions and Balances, there are numerous transactions between funds and agencies. Year-end amounts to be received or paid are reported as:

- · Interfund Receivables or Interfund Payables
- · Due From Other Funds or Due to Other Funds
- Due from Other Agencies or Due to Other Agencies
- Transfers In or Transfers Out
- Legislative Transfers In or Legislative Transfers Out

Individual balances and activity at August 31, 2015, follows:

Required Note 12 Presentation: Interfund Receivables and Payables – Current							
Current Portion Current Interfund Receivable Current Interfund Payable							
GENERAL REVENUE (01)	-0-	-0-					
Total Interfund Receivable/Payable							

Required Note 12 Presentation: Interfund Receivables and Payables – Non-current						
Non-Current Portion Non-current Non-current Interfund Purpose Interfund Receivable Payable (Disclosure Require						
GENERAL REVENUE (01)	-0-	-0-	-0-			
SPECIAL REVENUE (02)	-0-	-0-	-0-			
ENTERPRISE FUND (05)	-0-	-0-	-0-			
Total Interfund Receivable/Payable	-0-	-0-	-0-			

Optional Note 12 Presentation: Due To/From Other Agencies					
	Due From	Due To Other	Source		
	Other Agencies	Agencies			
General Revenue (01)					
Appd Fund 0001, D23 Fund 0001					
(Agy 201, D23 Fund 0001)	\$81,775.30		Fed P-T		
(Agy 300, D23 Fund 0627)	\$15,759.80		Fed P-T		
(Agy 302, D23, Fund 0001)	\$1,047,480.76		IV-D Program		
Appd Fund 5073, D23 Fund 5073		\$86,303.87	Shared Fund Activity		
Total Due From/To for Fund 0001	\$1,145,015.86				
Total Due From/To for Fund 5073		\$86,303.87			
Total Due From/To Other Agencies	\$1,145,015.86	\$86,303.87			

Optional Note 12 Presentation: Transfers In/Out					
			Purpose		
	TRANSFERS IN	TRANSFERS OUT	(Disclosure Required)		
General Revenue (01)					
Appd Fund 0001, D23 Fund 0001					
(Agy 302, D23 Fund 0001)	\$35,964.65		IV-D Program		
Appd Fund 0001, D23 Fund 5157					
(Agy 201, D23 Fund 5157)	\$980.00		Shared Fund Activity		
(Agy 221, D23 Fund 5157)	\$335.00		Shared Fund Activity		
(Agy 222, D23 Fund 5157)		\$365.00	Shared Fund Activity		
(Agy 223, D23 Fund 5157)		\$235.00	Shared Fund Activity		
(Agy 224, D23 Fund 5157)		\$280.00	Shared Fund Activity		
(Agy 225, D23 Fund 5157)		\$400.00	Shared Fund Activity		
(Agy 226, D23 Fund 5157)	\$80.00		Shared Fund Activity		
(Agy 227, D23 Fund 5157)		\$140.00	Shared Fund Activity		
(Agy 228, D23 Fund 5157)	\$60.00		Shared Fund Activity		
(Agy 230, D23 Fund 5157)		\$240.00	Shared Fund Activity		
(Agy 231, D23 Fund 5157)	\$120.00		Shared Fund Activity		
(Agy 232, D23 Fund 5157)	\$40.00		Shared Fund Activity		
(Agy 233, D23 Fund 5157)		\$460.00	Shared Fund Activity		
(Agy 234, D23 Fund 5157)		\$2,760.00	Shared Fund Activity		
Appd Fund 5073, D23 Fund 5073					

Notes to the 2015 Annual Financial Report

(Agy. 241, D23, Fund 0001)	\$7,375,603.09		Unexpended Balance
(Agy. 215, D23, Fund 5073		\$1,283,196.44	Shared Fund Activity
Total Transfers for Fund 0001	\$37,579.65	\$4,880.00	
Total Transfers for Fund 5073	\$7,375,603.09	\$1,283,196.44	
Total Transfers	\$7,413,182.74	\$1,288,076.44	

NOTE 13: Continuance Subject to Review

The Office of Court Administration is not subject to Sunset review. However, the Judicial Branch Certification Commission (JBCC) created effective September 1, 2014, is subject to Sunset Review but may not be abolished. The review shall be conducted as if the Commission were scheduled to be abolished by September 1, 2019.

NOTE 14: Adjustments to Fund Balance/Net Assets

The agency has no adjustments at this time.

NOTE 15: Contingencies and Commitments

The agency has no contingent liabilities or commitments at this time.

NOTE 16: Subsequent Events

Not applicable to this agency.

NOTE 17: Risk Management

The Office of Court Administration (OCA) is exposed to risk of loss in the following areas: torts, theft, damage, or destruction of assets, errors or omissions, and job-related illnesses or injuries to employees. It is agency policy to periodically assess the proper combination of commercial insurance and retention of risk to cover losses to which it may be exposed.

OCA assumes substantially all risks associated with liability claims due to the performance of its duties. For all losses as a result of any claims for a wrongful act (i.e., any actual or alleged error, misstatement, misleading statement, act or omission, or neglect or breach of duty by the administrative director of the agency), including employment discrimination, wrongful terminations, and alleged retaliatory acts, the agency has purchased a Public Officials and Employment Practices Liability Policy from AIG, a commercial insurance carrier. The policy includes costs of defense, and has a \$100,000 deductible. There were no claims against this policy in FY 2015.

OCA assumes all risks associated with the theft, damage, or destruction of assets for all property. For all losses associated with Information Technology property located in the

McLennan County Data Center the agency has purchased a Property Policy from AIG, a commercial insurance carrier. The policy includes costs of direct physical loss or damage, and has a \$10,000 deductible. There were not claims against this policy in FY 2015.

OCA's liabilities are reported when it is both probable that a loss has occurred and the amount of that loss can be reasonably estimated. Liabilities include an amount for claims that have been incurred but not reported. Liabilities are re-evaluated periodically to consider current settlements, frequency of claims, past experience and economic factors.

Changes in the balances of the agency's claims liabilities during fiscal 2014 and 2015 were as follows:

	Beginning of Fiscal year Liability	Current Year Claims and Changes in Estimates	Claim Payments	Balance at Fiscal Year-End
2014	\$0	\$19,500.00	\$(19,500.00)	\$0
2015	\$0	\$0.00	\$0.00	\$0

NOTE 18: Management Discussion and Analysis (Material Changes to AFR)

The agency has no material changes to this report.

NOTE 19: The Financial Reporting Entity

The Financial Reporting Entity

As required by generally accepted accounting principles, the financial statements represent the Office of Court Administration and the Texas Judicial Council.

Individual Component Unit Disclosures

Blended Component Unit

Chapter 71 of the Government Code classifies the Texas Judicial Council as a "state agency", however; the Council is not appropriated any funds. The Office of Court Administration reimburses Council members for travel and other expenses while they are performing official duties, but they are not compensated for their services. The Addendum to this report outlines the duties of the Office of Court Administration and the Texas Judicial Council.

NOTE 20: Stewardship, Compliance and Accountability

Not applicable to this agency.

NOTE 21: N/A

Not applicable to this agency.

NOTE 22.	Donor-Restricted	Endowments
	Donor-Nestricted	LIIUUWIIIGIIIG

Not applicable to this agency.

NOTE 23: Extraordinary and Special Items

Not applicable to this agency.

NOTE 24: Disaggregation of Receivable and Payable Balances

Not applicable to this agency.

NOTE 25: Termination Benefits

The agency does not have any termination benefits to report.

NOTE 26: Segment Information

Not applicable to this agency.

NOTE 27: Service Concession Arrangements

Not applicable to this agency.

NOTE 28: Deferred Outflows and Deferred Inflows of Resources


Not applicable to this agency.

NOTE 29: Troubled Debt Restructuring

Not applicable to this agency.

NOTE 30: Non-Exchange Financial Guarantees

Not applicable to this agency.



Office of Court Administration (212)

Exhibit A-1 - Balance Sheet - All General and Consolidated Funds

August 31, 2015

August 31, 2015	Consolidated General Accounts					
		Fund 1 (0001) U/F (0001)		Fund 2 (0001) U/F (5157)	Fund 3 (5073) U/F (5073)	Total (Ex I)
ASSETS	-	0/1 (0001)		0/1 (3137)	0/1 (30/3)	(EXI)
Current Assets:						
Cash and Cash Equivalents:						
Cash on Hand	\$		\$		\$	\$ -
Cash in Bank		9,000.00		0.050.050.40	44 000 450 00	9,000.00
Cash in State Treasury		-		2,656,879.12	11,006,452.68	13,663,331.80
Legislative Appropriations Accounts Receivable		1,511,304.13 96,123.94				1,511,304.13 96,123.94
Due From Other Agencies (Note 12)		1,145,015.86				1,145,015.86
Consumable Inventories		13,628.74				13,628.74
Prepaid Items		198,238.00				198,238.00
Total Current Assets		2,973,310.67		2,656,879.12	11,006,452.68	16,636,642.47
Non-Current Assets: Other Assets Total Noncurrent Assets						
Total Assets	\$	2,973,310.67	\$	2,656,879.12	\$ 11,006,452.68	\$ 16,636,642.47
Liabilities: Current Liabilities: Payables From: Accounts Payable Payroll Payable	\$	401,971.71 1,776,513.44	\$	2,642,099.12	\$ 9,220,961.44 79,611.53	\$ 12,265,032.27 1,856,124.97
Interfund Payable Due To Other Agencies		_		-	86,303.87	86,303.87
Employees Compensable Leave		-		-	-	-
Funds Held for Others		-		-		
Total Current Liabilities		2,178,485.15		2,642,099.12	9,386,876.84	14,207,461.11
Non-Current Liabilities: Employees Compensable Leave Total Non-Current Liabilities						·
Total Liabilities		2,178,485.15		2,642,099.12	9,386,876.84	14,207,461.11
FUND FINANCIAL STATEMENT-FUND BALANCES Fund Balances (Deficits):		044 000 71	_			044 000 7 1
Nonspendable		211,866.74		-	-	211,866.74
Restricted Unassigned		- 582,958.78		-	-	- 582,958.78
Committed		-		14,780.00	1,619,575.84	1,634,355.84
Total Fund Balances		794,825.52		14,780.00	1,619,575.84	2,429,181.36
Total Liabilities and Fund Balances	\$	2,973,310.67	\$	2,656,879.12	\$ 11,006,452.68	\$ 16,636,642.47
			_	· · · · · · · · · · · · · · · · · · ·		





Exhibit A-2 -Combining Statement of Revenues, Expenditures, and Changes in Fund Balances – All General and Consolidated Funds


For the Fiscal Year Ended August 31, 2015

For the Fiscal Year Ended August 31, 2015		Con	solidated	
	General		ccounts	
-	Fund 1	Fund 2	Fund 3	
	(0001)	(0001)	(5073)	Total
-	U/F (0001)	U/F (5157)	U/F (5073)	(Ex II)
REVENUES				
Legislative Appropriations:				
Original Appropriations	\$ 11,942,085.00	\$ -	\$ -	\$ 11,942,085.00
Additional Appropriations	2,740,902.44	-	-	2,740,902.44
Federal Receipts - No Match - Other	92,530.65	-	-	92,530.65
Federal Pass-Through Revenue	6,224,513.95	-	-	6,224,513.95
Licenses, Fees & Permits	14,494.90	15,309,992.24	25,750,561.32	41,075,048.46
Sales of Goods and Services	7,000.00	-	-	7,000.00
Other _	189,781.95			189,781.95
Total Revenues	21,211,308.89	15,309,992.24	25,750,561.32	62,271,862.45
EXPENDITURES				
Salaries and Wages	14,839,985.56	<u>-</u>	753,068.84	15,593,054.40
Payroll Related Costs	3,805,171.62	_	209,267.42	4,014,439.04
Professional Fees and Services	24,687.19	_	461.32	25,148.51
Travel	549,418.75	_	34,918.75	584,337.50
Materials and Supplies	357,402.33		9,395.87	366,798.20
Communication and Utilities	•	-	•	280,600.85
	270,920.21	-	9,680.64	,
Repairs and Maintenance	842,666.02	-	2,456.88	845,122.90
Rentals & Leases	38,293.42	-	1,550.50	39,843.92
Printing and Reproduction	25,944.90	-	1,065.76	27,010.66
Intergovernmental Payments	-	-	28,093,655.17	28,093,655.17
Other Expenditures	1,005,484.98	15,309,992.24	553,789.94	16,869,267.16
Capital Outlay	30,288.22	-	-	30,288.22
Depreciation Expense	-			
Total Expenditures/Expenses	21,790,263.20	15,309,992.24	29,669,311.09	66,769,566.53
Excess (Deficiency) of Revenues				
Over Expenditures	(578,954.31)	_	(3,918,749.77)	(4,497,704.08)
<u>-</u>	(= = /= = /_		(=,==, = ,	(, - ,)
OTHER FINANCING SOURCES (USES)				
Transfers In	35,964.65	1,615.00	7,375,603.09	7,413,182.74
Transfers Out		(4,880.00)	(1,283,196.44)	(1,288,076.44)
Sale of Capital Assets	-			
Total Other Financing Sources and Uses	35,964.65	(3,265.00)	6,092,406.65	6,125,106.30
Net Change in Fund Balances/Net Assets	(542,989.66)	(3,265.00)	2,173,656.88	1,627,402.22
FUND FINANCIAL STATEMENT-FUND BALANCES				
Fund BalancesBeginning	1,341,554.51	18,045.00	(554,081.04)	805,518.47
Restatements			,	-
Fund Balances, September 1, 2014, as Restated	1,341,554.51	18,045.00	(554,081.04)	805,518.47
Appropriations Lapsed	(3,739.33)		-	(3,739.33)
- · · · · - · · - · ·	\$ 794,825.52	\$ 14,780.00	\$ 1,619,575.84	\$ 2,429,181.36



SCHEDULE 1A - SCHEDULE OF EXPENDITURES OF FEDERAL AWARDS For the Fiscal Year Ended August 31, 2015

				Pass-Through Fro	m		
FEDERAL GRANTOR/ PASS-THROUGH GRANTOR PROGRAM TITLE/	FEDERAL CFDA Number	NSE Name/ Identifying Number	Agency No.	State Agencies Amount	Non-State Entities Amount	Direct Program Amount	Total PT From and Direct Prog. Amount
U.S Department of Justice							
<u>Direct Programs:</u> NICS Act Record Improvement Program	16.813				92,530.65		92,530.65
Pass-Through From: Edward Byrne Memorial Justice Assistance Grant Program Pass-Through From: Governor - Fiscal	16.738		300	31,303.84			31,303.84
Totals - U.S. Department of Justice				31,303.84	92,530.65	0.00	123,834.49
Pass-Through From: Child Support Enhancement Pass-Through From: Attorney General	93.563		302	5,918,775.31			5,918,775.31
State Court Improvement Program Pass-Through From: Supreme Court	93.586		201	274,434.80			274,434.80
Totals - U.S. Department of Health and Human Services				6,193,210.11	0.00	0.00	6,193,210.11
Total Expenditures of Federal Awards				6,224,513.95	92,530.65	0.00	6,317,044.60
Note 1 - Non-Monetary Assistance:							
Not applicable to the	Office of Court Administrat	ion.					
in Fund Balance - Go Federal Reven Federal Pass-T		Ç		92,530.65 6,224,513.95 6,317,044.60			
RECONCILING ITEM	S: None						
Total Pass-Through	and Expenditures Per Fe	deral Schedule		6,317,044.60			



ADDENDUM

Organization and General Comments

OFFICE OF COURT ADMINISTRATION, TEXAS JUDICIAL COUNCIL

The **Office of Court Administration (OCA)** provides resources and information for the efficient administration of the Judicial Branch of Texas. The agency was created in 1977 and operates under the direction of the chief justice of the Supreme Court of Texas.

The duties of the Office of Court Administration and its Administrative Director are set forth in Sections 72.011 - 72.027, Government Code, and include the following:

- 1. assist the justices and judges in discharging their administrative duties.
- 2. consult with the regional presiding judges and local administrative judges and assist them in discharging duties imposed by law or by a rule adopted by the supreme court.
- provide for the efficient administration of justice by consulting with and assisting court clerks, other court officers or employees, and clerks or other officers or employees of offices related to and serving a court.
- provide for uniform administration of the courts and efficient administration of justice by consulting with and making recommendations to administrators and coordinators of the courts.
- 5. examine the judicial dockets, practices, and procedures of the courts and the administrative and business methods or systems used in the office of a clerk of a court or in an office related to and serving a court.
- 6. recommend a necessary improvement to a method or system; a form or other document used to record judicial business; or any other change that will promote the efficient administration of justice.
- 7. prepare an annual report of the activities of the office and publish it in the annual report of the Texas Judicial Council.
- 8. under the supervision of the chief justice, implement a rule of administration or other rules adopted by the supreme court for the efficient administration of justice.
- 9. perform other duties, as assigned by the supreme court or the chief justice of the supreme court.

Office of Court Administration Administrative and Key Personnel (As of August 31, 2015)

NAME	POSITION
David Slayton	Administrative Director
Scott Griffith	Director, Research and Court Services
María Elena Ramón	General Counsel
Vacant	Chief Financial Officer
Casey Kennedy	Director, Information Services
James Bethke	Director, Texas Indigent Defense Commission
Jeffrey Rinard	Director, Certification Division

TEXAS JUDICIAL COUNCIL

The OCA operates in conjunction with the **Texas Judicial Council**, which is the policy-making body for the state judiciary. The Council was created in 1929 by the 41st Legislature to continuously study and report on the organization and practices of the Texas judicial system.

The Council studies methods to simplify judicial procedures, expedite court business, and better administer justice. It examines the work accomplished by the courts and submits recommendations for improvement of the system to the Legislature, the Governor and the Supreme Court. The Council receives and considers input from judges, public officials, members of the bar, and citizens.

The Texas Judicial Council is comprised of twenty-two (22) members, sixteen (16) of whom are ex-officio and six (6) of whom are citizen members appointed by the Governor. Council members are not compensated for their services, but are entitled to receive reimbursement for actual travel and other expenses incurred while in the performance of their official duties.

Members of the Texas Judicial Council as of August 31, 2015 are:

MEMBER	POSITION	TERM EXPIRES *
Chair: Hon. Nathan L. Hecht	Chief Justice, Supreme Court of Texas	12-31-2020
Vice-Chair: Hon. Sharon Keller	Presiding Judge, Court of Criminal Appeals	12-31-2018
Legislative Members: Hon. Robert Duncan Hon. Royce West Hon. Andrew Murr Hon. John T. Smithee	Chancellor, Texas Tech University, Lubbock State Senator, Dallas State Representative, Kerrville State Representative, Amarillo	
Judicial Members: Hon. Sherry Radack	Chief Justice, 1st Court of Appeals, Houston	02-01-2015
Hon. Bill Boyce Hon. Kelly Moore	Justice, 14 th Court of Appeals, Houston Judge, 121 st Judicial District Court, Terry & Yoakun Brownfield	02-01-2017 n 02-01-2017
Hon. Scott Jenkins	Judge, 53 rd Judicial District Court, Travis County Austin	02-01-2015
Hon. Polly Jackson Spencer	Senior Probate Judge, Bexar County, San Antonio	02-01-2015
Hon. Linda Rodriguez	Judge, County Court at Law No. 2, Hays County	02-01-2017
Hon. Gary Bellair	Presiding Judge, Ransom Canyon	02-01-2015
Hon. Glenn Phillips	Judge, Municipal Courts, Kilgore	02-01-2017
Hon. Russell B. Casey	Justice of the Peace, Tarrant County, Hurst	02-01-2015
Hon. Valencia Nash	Justice of the Peace Pct. 1, Place 2, Dallas County	02-01-2017

Members of the Texas Judicial Council (continued):

MEMBER	POSITION	TERM EXPIRES *
Citizen Members:		
Mr. Richard Battle	Non-attorney Member, College Station	06-30-2015
Mr. Richard "Rick" Figueroa	Non-attorney Member, Houston	06-30-2019
Ms. Allyson Ho	Attorney, Dallas	06-30-2019
Ms. Ashley Johnson	Attorney, Dallas	06-30-2017
Mr. Henry "Hank" Nuss	Attorney, Corpus Christi	06-30-2015

^{*} All terms are served until a new member is appointed.

JUDICIAL COMMITTEE ON INFORMATION TECHNOLOGY

The Chief Justice of the Supreme Court of Texas appoints Judicial Committee on Information Technology (JCIT) members pursuant to Section 77.012, Government Code. The current membership includes these appointees:

Terms ending August 31, 2015:

Honorable David Field, County Judge, Dallam County
Honorable Dain Johnson, Justice of the Peace, Williamson County
Steve Mills, Information Officer, Rackspace, San Antonio
Honorable Amalia Rodriguez-Mendoza, District Clerk, Travis County
Honorable Rebecca Simmons, Justice, Fourth Court of Appeals, San Antonio
Dean Stanzione, Director of Court Administration, Lubbock County
Edwards E. Wells, Jr., Court Manager, County Criminal Courts, Harris County
Bob Wessels, Former Criminal Courts Administrator, Harris County

Terms ending August 31, 2016:

Honorable Sarah Davis, State Representative, District 134, Houston Honorable David Escamilla, County Attorney, Travis County Honorable Woody Gossom Jr., County Judge, Wichita County Roland K. Johnson, Harris, Finley & Bogle, P.C., Fort Worth Honorable John Otto, State Representative, District 18, Dayton Honorable Brian Quinn, Chief Justice, Seventh Court of Appeals, Amarillo Dennis Van Metre, Chief Technology Officer, Vinson & Elkins, Houston

Non-voting liaison members, at the pleasure of the Chief Justice for terms to expire on August 31, 2015:

Honorable Abel Acosta, Clerk, Court of Criminal Appeals, Austin Honorable Jeffery S. Boyd, Justice, Supreme Court of Texas, Austin Honorable John K. Dietz, Judge, 250th District Court, Travis County Honorable Gary Fitzsimmons, District Clerk, Dallas County Honorable Blake Hawthorne, Clerk, Supreme Court of Texas, Austin Honorable Dan Hinde, Judge, 269th District Court, Harris County Gary Hutton, Civil District Court Administrator, Bexar County Honorable Steve M. King, Judge, Probate Court # 1, Tarrant County Honorable Brian Quinn, Chief Justice, Seventh Court of Appeals, Amarillo Penny Redington, Executive Director, Texas Association of Regional Councils, Austin Honorable Nancy E. Rister, District Clerk, Williamson County David Slayton, Administrative Director, Office of Court Administration, Austin Mark Unger, The Unger Law Firm, San Antonio Dennis Van Metre, Chief Technology Officer, Vinson & Elkins, Austin Peter Vogel, Partner, Gardere Sewell Wynne LLP, Dallas Honorable John F. Warren, County Clerk, Dallas County

Non-voting liaison members, at the pleasure of the Chief Justice for terms to expire on August 31, 2016:

Miles Brissette, Assistant Criminal District Attorney, Tarrant County Randy Chapman, Executive Director, Texas Legal Services Center, Austin Honorable Judy Crawford, County Clerk, Crane County Honorable Annie Rebecca Elliott. District Clerk, Fort Bend County Honorable David Evans, Judge, 48th District Court, Tarrant County Laura Garcia. Texas Association of Counties Doug Gowin, Operations Manager, Tarrant County Charles Gray, Conference of Urban Counties Honorable Laura Hinojosa, District Clerk, Hidalgo County Tracy Hopper, Manager of Applications Development, Harris County Sasha Kelton, County Clerk, Clay County David McAtee, II, Attorney, Dallas Cynthia Orr, Attorney, San Antonio Sian Schilhab, General Counsel, Court of Criminal Appeals, Austin Michelle Spencer, Bracewell & Giuliani LLP, Austin

Honorable Dianne Wilson, County Clerk, Fort Bend County, Richmond

Honorable Sheri Woodfin, District Clerk, Tom Green County

Justice Simmons serves as Chair and Mr. Wessels as Vice-Chair of the Committee.

The Honorable Jeffery S. Boyd, Justice, Supreme Court of Texas, serves as the Court's liaison.

TEXAS INDIGENT DEFENSE COMMISSION

Texas Indigent Defense Commission (TIDC) is led by the Honorable Sharon Keller, Presiding Judge of the Court of Criminal Appeals and is composed of five members appointed by the Governor and eight ex officio members. The mission of TIDC is to provide financial and technical support to counties to develop and maintain quality, cost-effective indigent defense systems that meet the needs of local communities and the requirements of the Constitution and state law. TIDC's programs and policies are implemented by eleven full-time staff members. TIDC is administratively attached to the Office of Court Administration of the Texas Judicial System. TIDC is required to maintain its legislative appropriations request and budget structure separately from those of the Office of Court Administration

The **ex-officio members** of the Commission, as of August 31, 2015, are:

<u>MEMBER</u>	<u>POSITION</u>
Honorable Sharon Keller	Chair, Presiding Judge, Court of Criminal Appeals
Honorable Nathan L. Hecht	Austin, Chief Justice of the Supreme Court
Honorable Roberto Alonzo	Dallas, State Representative
Honorable Abel Herrero	Robstown, State Representative
Honorable Sherry Radack	Houston, Chief Justice, First Court of Appeal
Honorable Linda Rodriguez	Kyle, County Court at Law #2 Judge
Honorable Royce West	Dallas, State Senator
Honorable John Whitmire	Houston, State Senator

The **members appointed by the Governor**, as of August 31, 2015, are:

<u>MEMBER</u>	POSITION
Honorable Olen Underwood	Vice-Chair, Presiding Judge, 2 nd Adm. Judicial Region
Honorable Jon Burrows	Temple, Bell County Judge
Mr. Don Hase	Arlington, Defense Attorney, Ball & Hase
Mr. Anthony Odiorne	Burnet, Assistant Public Defender, Regional Public Defender Office for Capital Cases

Judicial Branch Certification Commission (JBCC)

The JBCC was established by the Texas Legislature, 83rd Regular Session, in S.B. 966. On September 1, 2015, the nine member JBCC began oversight of the certification, registration, and licensing of court reporters and court reporting firms, guardians, process servers, and licensed court interpreters.

Members Appointed to the JBCC

The Supreme Court of Texas appointed members to serve staggered terms on the Judicial Branch Certification Commission:

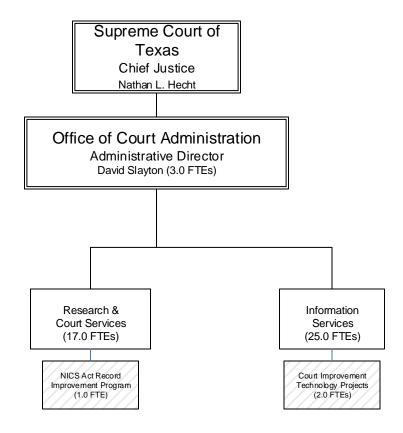
<u>MEMBER</u>	<u>CITY</u>	EXPIRES
Hon. Lee Hamilton, Chairman	Abilene	2019
Hon. Garland (Ben) Woodward	San Angelo	2021
Hon. Migdalia Lopez	Brownsville	2017
Hon. Sid L. Harle	San Antonio	2017
Hon. Polly Spencer	San Antonio	2019
Velma Arellano, Court Reporter	Corpus Christi	2021
Don D. Ford, Attorney,	Houston	2019
Mark Blenden, Attorney	Bedford	2017
Ann Murray Moore, Attorney	Edinburg	2021

JBCC members receive no compensation for their services, but are entitled to reimbursement of travel expenses while performing their official duties as members of the Commission.


Temporary Grant-Funded Positions

Office of Court Administration

Organization Chart



Diagonal boxes indicate Grant Projects for which OCA provides staff support



Office of Court Administration

Organization Chart

